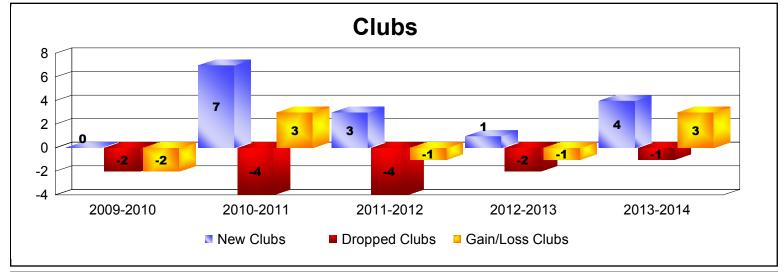
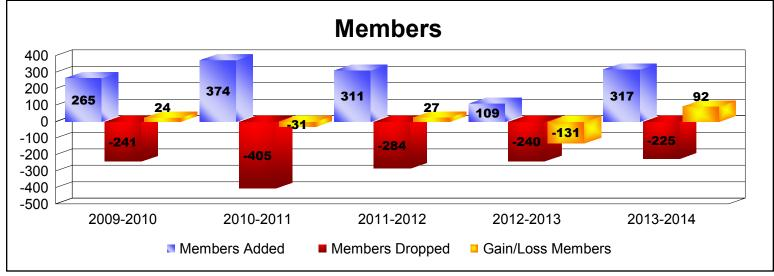
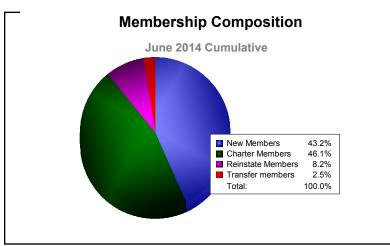
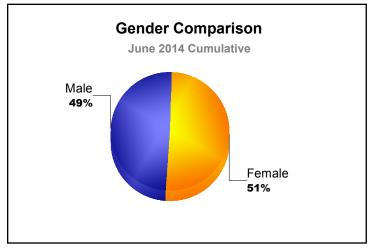
District 118 R As of June 2014 Cumulative

Year	New Clubs	Dropped Clubs	Gain/ Loss Clubs	New Members	Charter Members	Reinstate Members	Transfer Members	Total Member Added	Total Members Dropped	Gain/ Loss Members
2009-2010	0	-2	-2	224	0	34	7	265	-241	24
2010-2011	7	-4	3	105	173	81	15	374	-405	-31
2011-2012	3	-4	-1	198	85	17	11	311	-284	27
2012-2013	1	-2	-1	62	29	3	15	109	-240	-131
2013-2014	4	-1	3	137	146	26	8	317	-225	92
Average	3	-3	0	145	87	32	11	275	-279	-4









MBR0065 Page 1 of 1 9/2/2014 12:29:56PM